





## High power, high efficiency and low environmental impact.

Powered by the most advanced Cummins Diesel engines which meet the required emission standards in the different markets (both Stage III and Stage V versions are available).

These engines are set up with an automatic power control and fan speed system for improved performance and productivity; this system also ensures a low environmental impact due to the reduced noise, fuel consumption and carbon emissions.

The new soundproofed canopies are designed to minimize the sound level and increase accessibility during inspection and maintenance operations.

The rig is fitted with proportional hydraulic servo-assisted controls for smooth operations. Lower running costs and a reduction in the wear and tear of components thanks to the smart Load Sensing System installed.



# SM-15 and SM-15 HD. A single platform.

The platform design approach allows us to produce two different rigs using many components in common.

The SM-15 HD is equipped with a larger more powerful Diesel engine for heavy duty works and a special undercarriage to increase performance in anchoring and jet grouting technologies.

The SM-15 HD is particulary suitable to drill when using the double head system.







#### Ergonomy

New hydraulic/proportional panel mounted on pivotal support arm for drilling operations: The controls are clearly laid out and located within easy reach to ensure smooth operations and enhanced safety.

The new layout design increases operating speed for a better efficiency being easy and intuitive to use due to the controls and gauges grouped based on their function.

Optionally a full radio remote control for drilling, positioning and tramming.



#### Safety

The SM-15 HD is compliant with the latest international standards.

It is equipped with:

- Hydraulic openable cages;
- Additional trip wires devices;
- Emergency stop buttons;
- ROM and SPM operation modes.

The rig can be fitted with the new carousel loading system or with the hydraulic arm to handle up rods & casings in total safety and with excellent stability.



#### Connectivity

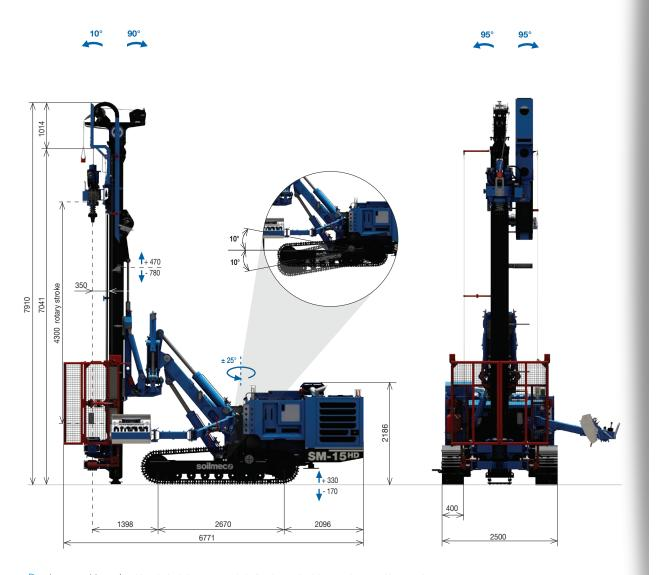
The rig is fitted with the DMS on Board. The LCD display set on the side of the base machine is used for:

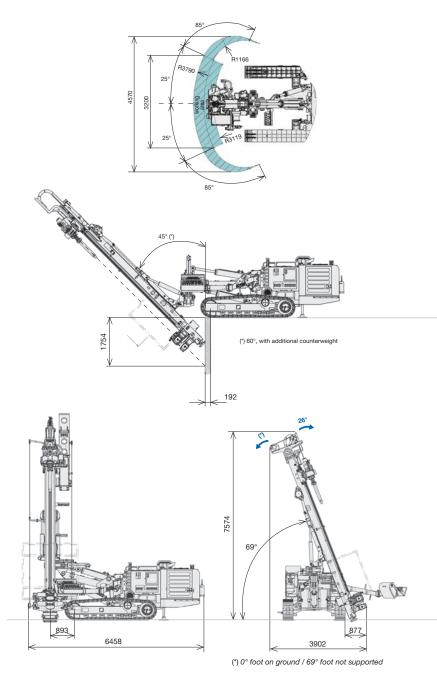
- Monitoring rig parameters;
- Download rig parameters;
- Remote connection to the rig.

The machine is also connected to DMS Manager 4.0, the cloud running app for asset, fleet and site management.

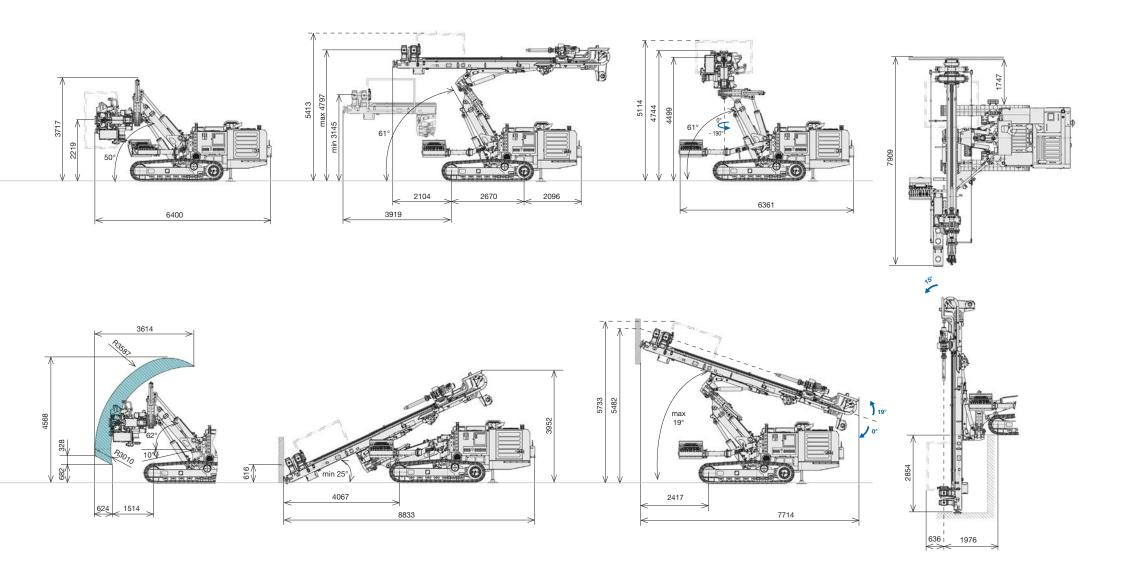
### Standard Configuration

All drawings are referred to 4300 mm (169 in) stroke mast. Available 5300 mm (208.7 in) / 7000 mm (275.6 in) / 4000 mm (157.5 in) stroke mast.

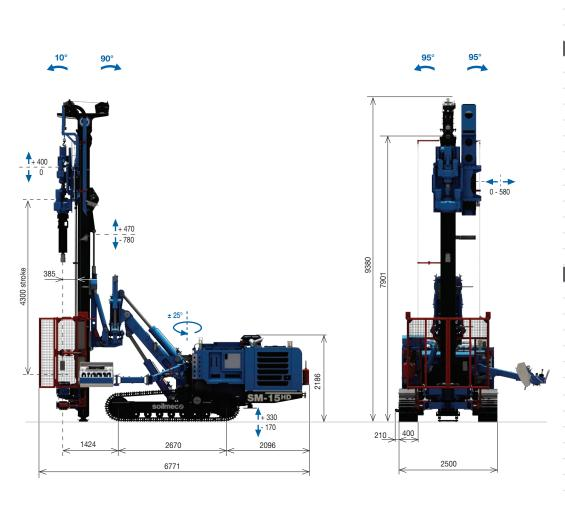




#### Movements



### Double rotary



Hoist & Feed system	Motoreducer	Motoreducer
Feed Stroke	5300 mm	208.7 in
Maximum Hoist pull	121 kN	27201 lbf
Maximum Feed force	121 kN	27201 lbf
Rotary head		Option 1
Model	HT1700	HT1700
Rotary type	Upper rotary for rods	Upper rotary for rods
Gear box type	Variable	Variable
Maximum torque	1953 daNm	14405 lbf*ft
Maximum rotation speed	116 rpm	116 rpm
Model	HT3400	HT3400
Rotary type	Lower rotary for casing	Lower rotary for casing
Gear box type	Variable	Variable
Maximum torque	3348 daNm	24694 lbf*ft
Maximum rotation speed	58 rpm	58 rpm
Rotary cradle side shifting (single cradle for both rotaries)	580 mm	22.8 in
Rotary relative shifting stroke	400 mm	15.7 in
Operating Weight (w/o rod and casing)	19770 kg	43585 lb
Rotary head		Option 2
Model	RH10X	RH10X
Rotary type	Upper rotary for rods	Upper rotary for rods
Gear box type	II gears	II gears
Maximum torque	1100 daNm	8113 lbf*ft
Maximum rotation speed	86 rpm	86 rpm
Model	RH32X	RH32X
Rotary type	Lower rotary for casing	Lower rotary for casing
Gear box type	II gears	II gears
Maximum torque	3200 daNm	23602 lbf*ft
Maximum rotation speed	44 rpm	44 rpm
Rotary cradle side shifting (single cradle for both rotaries)	580 mm	22.8 in
Rotary relative shifting stroke	400 mm	15.7 in
Operating Weight (w/o rod and casing)	19350 kg	42659 lb

## Jet grouting



Operating Weight (w/o rod and casing)	21100 kg	46518 lb
Max treatment depth in a single passage c/w 7000 mm (275.6 in) stroke mast	20 m	65.6 ft
Telescopic mast extensions	11,8 + 2,2 m	39 + 7 ft
Hydraulic chuck max handing diameter	114 mm	4.49 in
Rotary head	HT3700	HT3700
Gear box type	Variable	Variable
Maximum torque	3390 daNm	25003 lbf*ft
Maximum rotation speed	122 rpm	122 rpm
Inner passage	144 mm	5.7 in
Special drilling axis	385 mm	15.2 in
Transport data		
Transport length	11800 mm	464.6 in
Transport width	2500 mm	98.4 in
Transport height (c/w guard)	3270 mm	128.7 in
Transport height (guard partially dismounted)	2900 mm	114.2 in
Transport height (min for container)	2500 mm	98.4 in

#### Technical data

Diesel Engine

Undercarriage

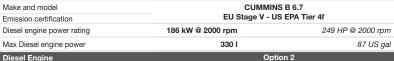




Option 1

Engine





Diesei erigirie power ratirig	100 KW @ 2000 fpiii	249 HF @ 2000 IpIII		
Max Diesel engine power	330 I	87 US gal		
Diesel Engine	Opti	on 2		
Make and model	CUMMIN	CUMMINS B 6.7		
Emission certification	EU Stage III - L	EU Stage III - US EPA Tier 3		
Diesel engine power rating	179 kW @ 2000 rpm	240 HP @ 2000 rpm		
Fuel tank capacity	330 I	87 US gal		

Hydraulic system



Hydraulic system		
Main pumps: variable axial pumps	214 + 214 l/min	57 + 57 US gal/min
Auxiliary pumps: gear pumps	52 + 22 x 2 + 126 + 108 l/min	13.7 + 6 x 2 + 33 + 29 US gal/min
Hydraulic oil tank capacity	510 I	135 US gal

Rotary
--------



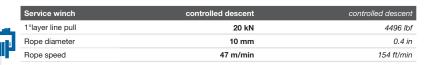
Rotary head	НС	01200V	HD1	1400 <b>V</b>
Gear box type	Variable	Variable	Variable	Variable
Maximum torque	1207 daNm	8902 lbf*ft	1356 daNm	10001 lbf*ft
Maximum rotation speed	277 rpm	277 rpm	229 rpm	229 rpm
Inner passage	124 mm	4.9 in	124 mm	4.9 in
Rotary head	H1	Г1300G	HR	16
Gear box type	III Gears	III Gears	II Gears	II Gears
Maximum torque	1280 daNm	9441 lbf*ft	1570 daNm	11580 lbf*f
Maximum rotation speed	433 rpm	433 rpm	145 rpm	145 rpm
Inner passage	124 mm	4.9 in	117 mm	4.6 ir
Rotary head	н	R21G	нтз	3700
Gear box type	II Gears + Variable	II Gears + Variable	Variable	Variable
Maximum torque	1140 daNm	8408 lbf*ft	3390 daNm	25003 lbf*f
Maximum rotation speed	446 rpm	446 rpm	122 rpm	122 rpm
Inner passage	130 mm	5.1 in	144 mm	5.7 ir

Clamp & breaker



Clamp & hydraulic joint breaker		Option 1	
Nominal size	50 - 315 mm		2 - 12.4 in
Maximum clamping force	266 kN		59798 lbf
Maximum breaking torque	5060 daNm		37321 lbf*ft
Extractor device stroke	600 mm		24 in
Extractor device force	100 kN		22481 lbf
Clamp & hydraulic joint breaker		Option 2	
Nominal size	60 - 415 mm		2.4 - 16.3 in
Maximum clamping force	266 kN		59798 lbf
Maximum breaking torque	5060 daNm		37321 lbf*ft
Extractor device stroke	600 mm		24 in
Extractor device force	100 kN		22481 lbf
Clamp & hydraulic joint breaker		Option 3	
Nominal size No.2 set jaws	45-415 / 180-520 mm		1.8-16.5 / 7.1-20.5 in
Maximum clamping force	266 kN		59798 lbf
Maximum breaking torque	6740 daNm		49712 lbf*ft







Rod carousel		Option 1
N°of rods	10	10
Rod diameters	114 mm	4 in
Rod length	3000 mm	118 in
Rod carousel		Option 2
N°of rods	5	5
Rod diameters	140 mm	6 in
Rod length	3000 mm	118 in
Rod carousel		Option 3
N°of rods	3	3
Rod diameters	114 mm	4 in
Rod length	3000 mm	118 in

## Hoist & Feed

Hoist & Feed system		Option 1
Туре	Monolithic mast Cylinder Crowd System	Monolithic mas Cylinder Crowd System
Feed stroke	4000 mm	157.5 ir
Maximum hoist pull	89 kN	20008 lb
Maximum feed force	45 kN	10116 lb
Hoist & Feed system		Option 2
Туре	Modular Mast Motoreducer Crowd System	Modular Masi Motoreducer Crowd System
Feed stroke	4300 mm	169.3 ir
Maximum hoist pull	121 kN	27201 lb
Maximum feed force	121 kN	27201 lb
Hoist & Feed system		Option 3
Туре	Modular Mast Motoreducer Crowd System	Modular Mas Motoreducer Crowd Systen
Feed stroke	5300 mm	208.7 ir
Maximum hoist pull	121 kN	27201 lb
Maximum feed force	121 kN	27201 lb
Hoist & Feed system		Option 4
Туре	Modular Mast Motoreducer Crowd System	Modular Mas Motoreducer Crowd Systen
Feed stroke	7000 mm	275.6 ir
Maximum hoist pull	121 kN	27201 lb
Maximum feed force	121 kN	27201 lb
(for vertical drilling applica	ation)	

### Modular mast allowing four different lenghts and strokes.

Available:

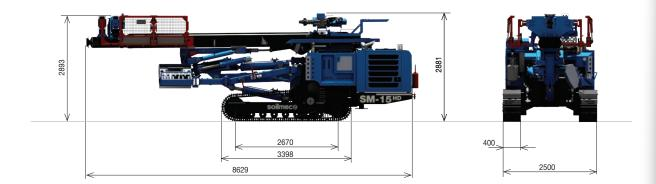
Monolithic mast 4000 mm (157.5 in) stroke
Segmental mast: 5300 mm (208.7 in) / 7000 mm (275.6 in) / 4300 (169 in) stroke




## Transport

standard version

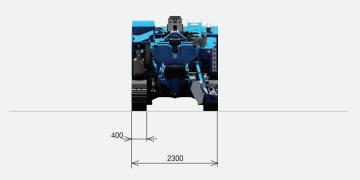
4300 mm / 169 in stroke






Transport	c/w gu	ard	partial g	uard	compa	ct
Transport width	2500 / 2300 mm	98.4 / 90.6 in	2500 / 2300 mm	98.4 / 90.6 in	2500 / 2300 mm	98.4 / 90.6 in
Transport height	3270 mm	128.7 in	2893 mm	113.9 in	2881 mm	113.4 in
Transport weight	18400 kg	40565 lb	18325 kg	40400 lb	18000 kg	39683 lb

compact version
4300 mm / 169 in stroke





Transport kit for container shipment

## Configurations

Radio remote control for tramming and positioning	•
Wired remote control for tramming only	•
Full radio remote control	0
7" LCD monitor for alarms & diesel engine control and DMS connectivity	•
Hydraulic and proportional controls for all operations	•
Modular mast with 4300 mm (169.3 in) stroke	•
Mast extension kits for 5,3 -7 m stroke (208.7 - 286.6 in)	0
Auxiliary winch, 20 kN (4469 lbf)	0
Clamp & breaker 50-315 mm (1.96 - 12.4 in)	0
Clamp & breaker 60-415 mm (2.4 - 16.4 in)	0
Kinematic mechanism - Sliding mast with 1250 mm (49 in) stroke	•
Kinematic mechanism - 90° joint	•
Kinematic mechanism - Cylinder & pin removal	0
Kinematic mechanism - ± 180° motoreducer	0
Diesel engine EU Stage V - US EPA Tier 4f	•
Diesel engine EU S tage III - US EPA Tier 3	0
Load sensing hydraulic system	•
Hydraulic prearrangement for auxiliary pumps	•
Rotary cradle, complete with pads, wich can be shifted by an hydraulic cylinder, 600 mm (23.6 in) stroke	0
Rotary cradle, complete with pads, wich can be shifted by an hydraulic cylinder, 450 mm (18 in) stroke	•
Floating system for rotary head	0
Air/water system and line lubricator for DTH	0
Foam pump c/w gauge pressure and safety valve	•
Water & mud pumps	0
Centering device	0
Slow rotation kit and special protective mode	•
Hydraulic safety cage kit driven by cylinder	•
Lighting system on mast	•
Washing kit including with hose rewinder & washing lance	0
Fire extinguisher	•
Rod carousel (3 rods)	0
Rod carousel (5-10 rods)	0
Hydraulic crane 200 kg @ 6 m ( 441 lb @ 20 ft)	0
Double rotary kit	0
Jet grouting kit, single fluid	0
Jet grouting kit, double fluid	0

Hydraulic chuck complete with gauge pressure and safety device	0
Telescopic extension for jet grouting	0
Transport kit for telescopic mast	0
Hydraulic prearrangement for Jet Grouting	0
Wedge kit for hydraulic chuck for 114-90-76 mm	0

standard Optional n.a.

